

The ECS10 series are split-core current transformers. The CT can be mounted to existing panels, such as control centers or load centers, to measure or monitor wattage. These CTs can be mounted without removing existing cables for easier installation.



Electrical Specifications

MODEL	INPUT CURRENT	AVAILABLE OUTPUT
ECS10-15	15 A	CURRENT OUTPUTS @ 20mA, 33.3mA, 40mA, 50mA,100mA,1A VOLTAGE OUTPUTS @ 0.25V, 0.333V, 0.5V, 1V, 2V (can be customized by customer)
ECS10-30	30 A	
ECS10-50	50 A	
ECS10-60	60 A	
ECS10-75	75 A	,



APPLICATIONS

- Energy and sub-metering products
- Electrical load monitoring
- Network equipment
- Instruments and sensors
- Control systems
- Go GREEN initiatives

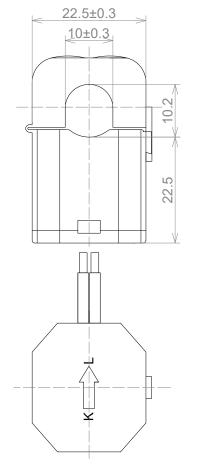
FEATURES

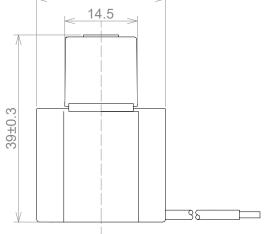
- 0.39" window opening (ID)
- Custom design Turns-Ratio available
- Rigid housing case with UL 94V-0 durable plastic
- PVC wire leads—24~18AWG
- Approximate weight 60g

SPECIFICATIONS

- Standard Input Current 0.1-75A
- Frequency 50Hz 400Hz
- Standard accuracy 0.5,1,3
- Insulation Voltage 2500 Vac/1min
- Operating Temp. -40°C to +65°C
- Storage Temp. -45°C to +85 °C
- ANSI C57.13 and IEC61869-1 Standards

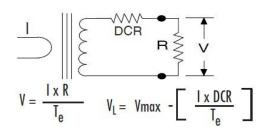
Mechanical Dimensions in mm





26±0.5

Connection Diagram



CAUTION

Before installation, safety precautions must be followed by licensed professional. Never energize primary unless short circuited terminals or burden connected to secondary.